filtering units - welding fumes - RAH





Application

As a basic appliance, RAK filtering unit has been developed for cleaning the air from welding fumes, arising at mobile or stationary workplaces. It is designed for intermittent use at welding stations of not significant emission of welding dust. The device is efficient in capturing both, the dry, as well as viscous dusts, that arise during welding the oil-laden steel sheet and while using the anti-spattering liquids in large amounts. Each device features four-step filtration system pre-filter, filtering pad, compact filter and carbon filter, absorbing the part of gaseous contamination. At the moment the filters reach the limit pollution degree, replace them for new – they cannot be submit to regeneration.

Structure

RAK consists of subsequent elements:

- housing of steel sheet,
- radial fan,
- pre-filter wire mesh of 0,8x0,01" holes,
- filtering pad class G-3,
- compact filter class F-9,
- spunbond filter impregnated with active carbon,
- control unit,
- hour-meter to measure the work time,
- pressure control (pressostat),
- castor assembly for the mobile version, or a set of brackets for the wall mounted version.

Operational Use

RAK-type filtering unit is adapted to install castor wheels (mobile version) or wall brackets (stationary version). Both, mobile- and stationary version can work with extraction arms of work-range 2 or 3 metres.

The RAK series of units are of two sizes:

- RAK-1000 adapted for installing of one extraction arm
- RAK-2000 adapted for installing of two extraction arms

Air outlet of the RAK filtering unit is carried out in two ways: version RAK-R – the air is fully recirculated and redirected back to the process room, whereas in version RAK-O, there is an outlet ferrule providing connection to the discharge extraction ductwork, removing the air outside. For convenience of the operator, the connection ferrule can be fastened on the right or left side of the device.

The device is switched on through a control unit. The pressure control indicates by the signalling lamp the replacement necessity of the compact filter.

Periodical maintenance of the filter consists in:

- periodical cleaning the pre-filter of wire-mesh,
- periodical replacement of the filtering pad and the carbon spunbond,
- periodical replacement of the compact filter.

Technical Data

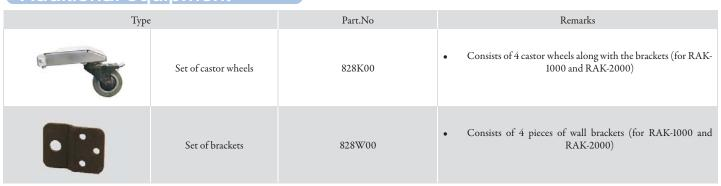
Туре	Part. No	Maximum volume flow [cfm] ¹	Supply voltage [V]	Motor rate [HP]		pressure level rom distance ² 16,5 ft	Weight [lb]	Quantity of con- nections for ERGO extraction arms ³
RAK-1000-R	700O42	1060	120	1,5	76	62	143	1
RAK-1000-O	700O43				71	57	143	
RAK-2000-R	700O44	1560	120	2,0	79	65	187	2
RAK-2000-O	700O45				75	61	187	

Caution: 1. Volume flow has been measured at the clean filters.

2. Acoustic pressure level are given in conditions of free field.

3. Full reference for the ERGO extraction arms is represented on separate catalogue cards.

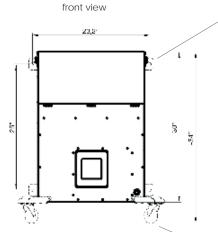




set of brackets

set of castor wheels





top view

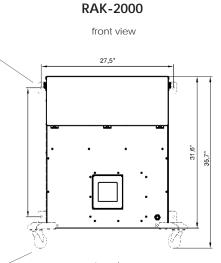
ŝ

ı

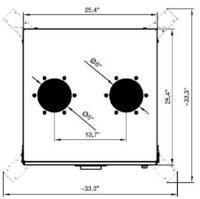
÷,

뉭

211



top view



Dimensions of spunbond in FCR-2000 is given in the developed view.

Caution: Broken line illustrates the elements of additional equipment.

- 291

838W97

0,7

Replaceable filters

FCR-2000

Ś

Filtering pad										
	Туре	Part.No	Weight [lb]	Dimensions[in]	Class	Filtration efficiency [%]	Remarks			
	FWR-1000	838W78	0,4	19,3x19,3	G3	88	In each device is placed one filtration pad.			
	FWR-2000	838W79	0,4	23,6x23,6						
Compact filter										
	Туре	Part.No	Weight[lb]	Dimensions [in]	Class	Filtration efficiency [%]	Remarks			
1 S	FKR-1000	838F47	5,5	19,3x19,3			1 piece in RAK-1000			
	FKR-2000	838F48	8,8	23,6x23,6	F9	95,6	1 piece in RAK-2000			
Active carbon impregnated spunbond										
destation -	Туре		Weight[lb]	Dimensions [in]		Remarks				
	FCR-1000	838W96	0,7	17,5x17,5		In each device is placed one sheet of spunbond.				

22,6x27,6

102